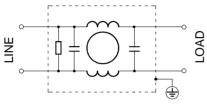
#### **1** Features

- Applicable to medical electronics equipments, compact, easy to install
- Customization accepted

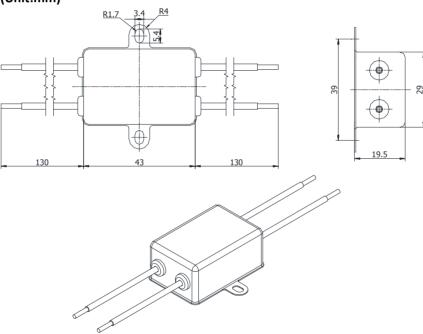
#### 2 Technical Data

Туре	Rated Voltage	Rated Current	Hi-Pot Test Voltage	
			Line-Line	Line-Ground
DNF225-YR-2A	250V-50/60Hz	2A	1800VDC,2s	1800V-50/60Hz,2s

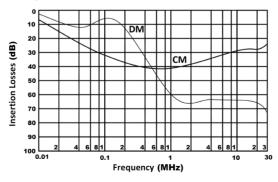
# 3 Electrical Schematic



### 4 Dimensions (Unit:mm)



5 Typical Insertion Losses In 50Ω System: (CM-Common Mode DM-Different Mode)



# 6 Installation Instructions

- 1 ) Good electrical connection is needed between filter casing and equipment shell.
- 2 ) Connecting the filter's input and output according to the provision on the label of LINE and LOAD.
- 3 ) The input wiring and the output wiring should be strictly separated, cannot be bundled together.